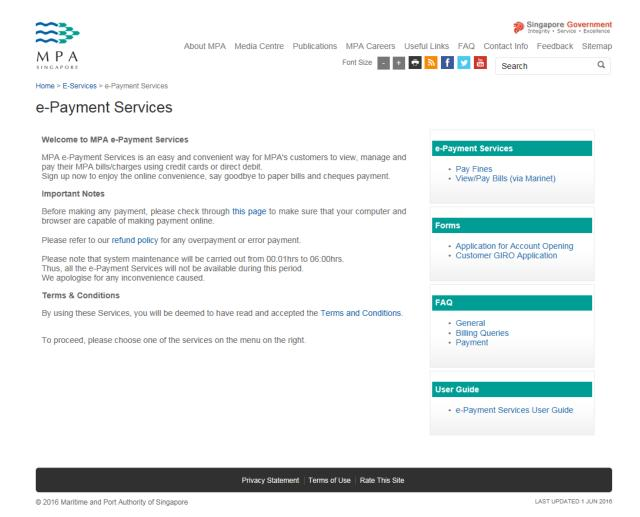


e-Payment Services (Corporate) – User Guide Version 1.0

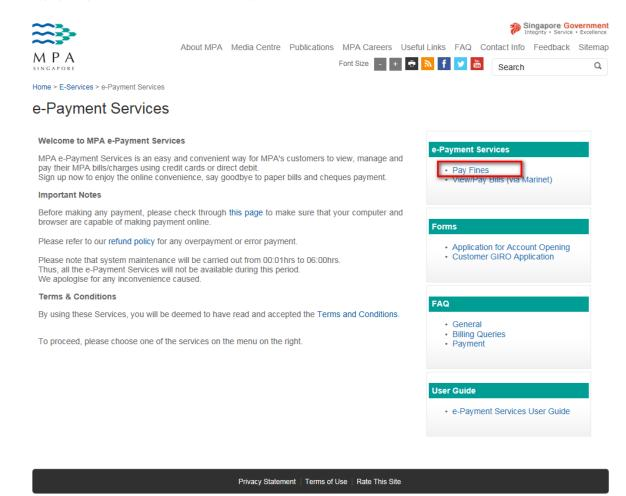
## **Accessing e-Payment Services**

e-Payment Services home page is accessible via https://www5.mpa.gov.sg/ec/

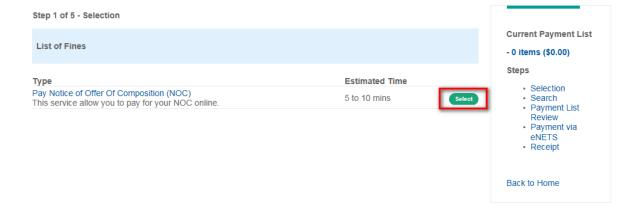


## e-Payment of Fines

To pay for your fines online, click on "Pay Fines" link.



Click on "Select" button to proceed to search for Notice of Offer of Composition (NOC).



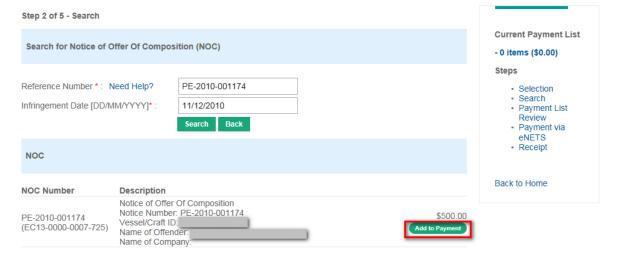
## To search for a NOC:

- 1. Enter the NOC into Reference Number text field
- 2. Select the infringement date for the entered NOC
- 3. Click on Search button.



The NOC details will be displayed below if the search is successful.

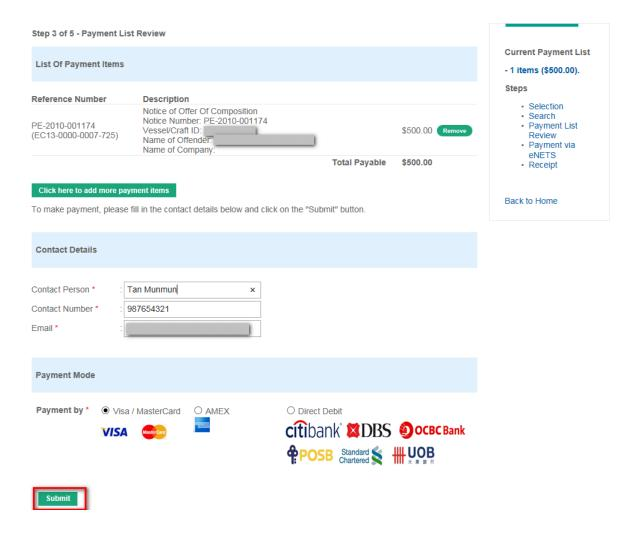
Click on "Add to Payment" button to include the NOC for payment.



The added NOC will appear in the "List Of Payment Items" section.

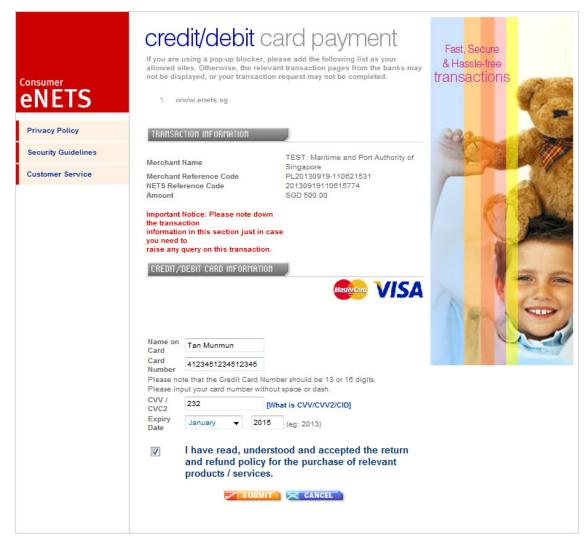
To proceed with payment:

- 1. Enter the name of the contact person
- 2. Enter the contact number of the person
- 3. Enter the email address of the person
- 4. Select a payment mode
- 5. Click on "Submit" button



User will be redirected to eNETS website.

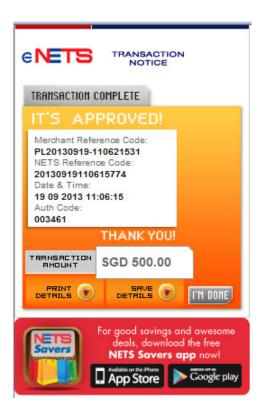
Fill in the required information for your chosen payment mode and click on "SUBMIT" button.



If the verification is successful, 2 receipts will be displayed:

- 1. MPA generated receipt
- 2. eNETS receipt





User has the option to download the MPA generated receipt by clicking on "here(PDF)" link. The receipt will be in PDF format. Please ensure you have Adobe PDF reader installed to open the file.

